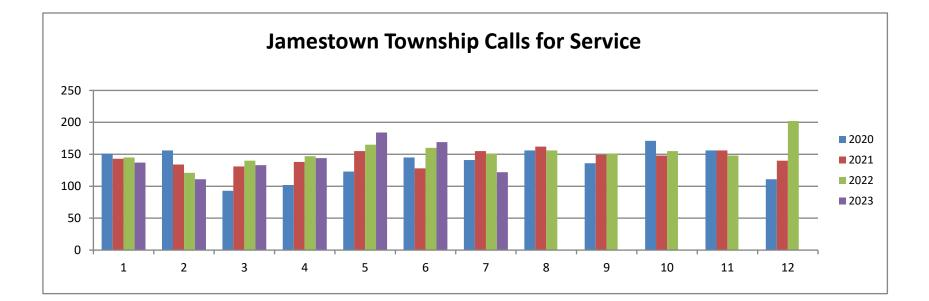


Jamestown Township Community Policing Services Monthly Report - July, 2023

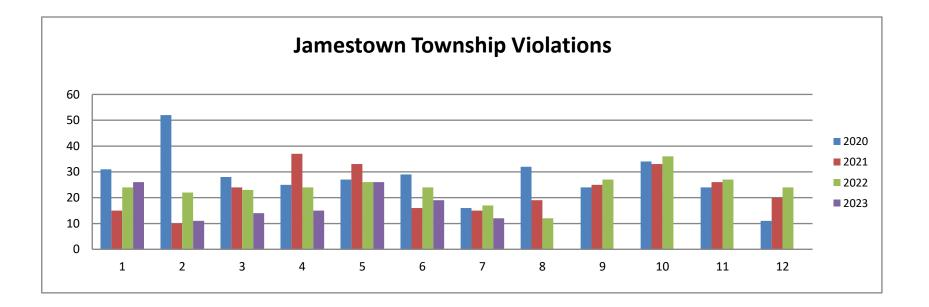
Total Number of Calls

	January	February	March	April	May	June	July	August	September	October	November	December
2020	151	156	93	102	123	145	141	156	136	171	156	111
2021	143	134	131	138	155	128	155	162	149	148	156	140
2022	145	121	140	147	165	160	151	156	151	155	148	202
2023	137	111	133	144	184	169	122					



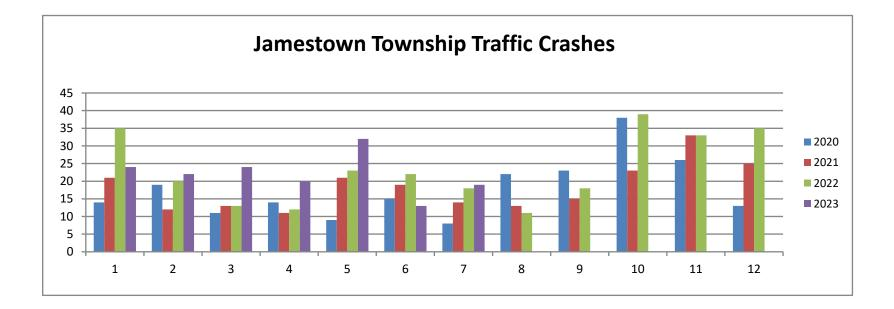
Total Traffic Violations by Month

	January	February	March	April	May	June	July	August	September	October	November	December
2020	31	52	28	25	27	29	16	32	24	34	24	11
2021	15	10	24	37	33	16	15	19	25	33	26	20
2022	24	22	23	24	26	24	17	' 12	27	36	27	24
2023	26	11	14	15	26	19	12	-				



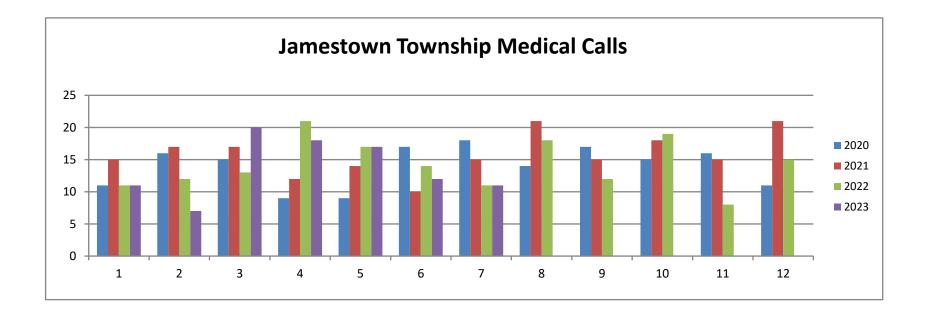
Traffic Crashes (Including Hit and Runs)

	January	February	March	April	May	June	July	August	September	October	November	December
2020	14	19	11	14	9	15	8	22	23	38	26	13
2021	. 21	12	13	11	21	19	14	13	15	23	33	25
2022	35	20	13	12	23	22	18	11	18	39	33	35
2023	24	22	24	20	32	13	19					



Medical Calls

	January	February	March	April	May	June	July	August	September	October	November	December
2020	11	16	15	9	9	17	18	14	17	15	16	11
2021	15	17	17	12	14	10	15	21	15	18	15	21
2022	11	12	13	21	17	14	11	18	12	19	8	15
2023	11	7	20	18	17	12	11					



Jamestown Township Calls of Interest 2023

	January	February	March	April	May	June	July	August	September	October	November	December
Motor Assist	14	11	8	5	12	9	5					
Traffic	15	10	19	23	19	32	20					
Alarms	10	13	6	6	9	10	8					
Civil Complaint	4	2	4	3	1	2	4					
Animal	6	3	5	4	4	11	6					
AGP	1	3	1	5	1	5	2					
Assist Other Agency	0	0	0	0	1	1	0					
Suspicious	9	4	3	7	11	13	5					
Disorderly	3	4	1	2	5	9	2					
Domestic	7	3	3	4	11	6	3					
Suicide/Mental	3	4	3	0	1	2	1					
B&E's	0	0	0	0	0	2	0					
Larcenies	2	0	0	2	1	1	1					
Check Well Being	5	6	6	3	7	10	4					