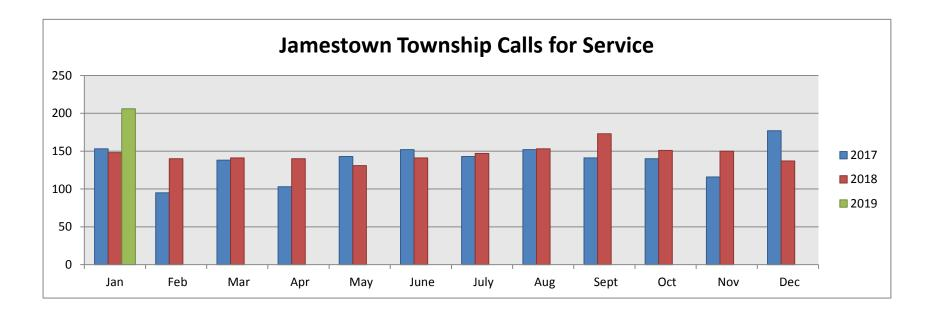


Monthly Report - January 2019

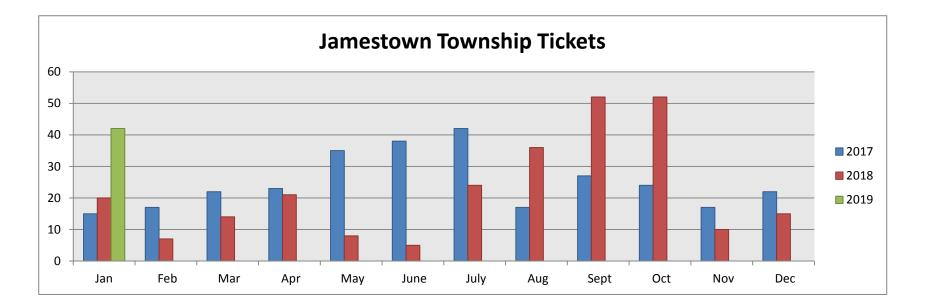
# **Total Number of Calls**

	January	February	March	April	May	June	July	August	September	October	November	December
2017	153	95	138	103	143	152	143	152	141	140	116	177
2018	148	140	141	140	131	141	147	153	173	151	150	137
2019	206											



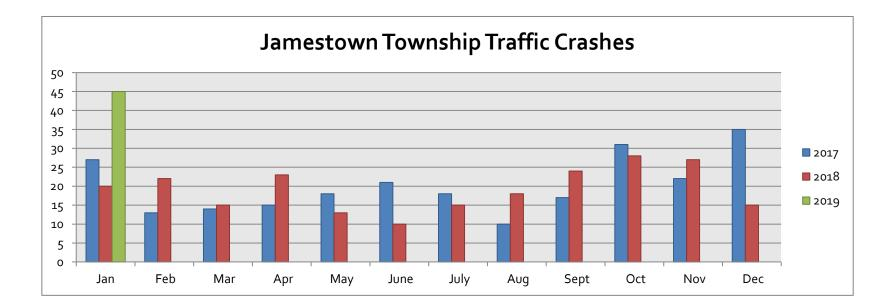
## **Total Tickets by Month**

	January	February	March	April	May	June	July	August	September	October	November	December
2017	15	17	22	23	35	38	42	17	27	24	17	22
2018	20	7	14	21	8	5	24	36	52	52	10	15
2019	42											



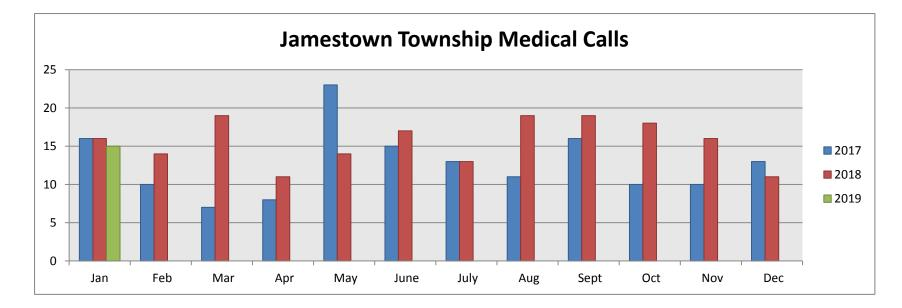
### Traffic Crashes

	January	February	March	April	May	June	July	August	September	October	November	December
2017	27	13	14	15	18	21	18	10	17	31	22	35
2018	20	22	15	23	13	10	15	18	24	28	27	15
2019	45											



## **Medical Calls**

	January	February	March	April	May	June	July	August	September	October	November	December
2017	16	10	7	8	23	15	13	11	16	10	10	13
2018	16	14	19	11	14	17	13	19	19	18	16	11
2019	15											



# Jamestown Township Calls of Interest 2019

	January	February	March	April	May	June	July	August	September	October	November	December
Motor Assist	63											
Traffic	18											
Alarms	9											
Civil Complaint	2											
Animal	5											
AGP	5											
Assist Other	1											
Suspicious	5											
Disorderly	0											
Domestic	5											
Suicide/Mental	1											
B&E's	0											
Larcenies	0											
Check Well Being	4											