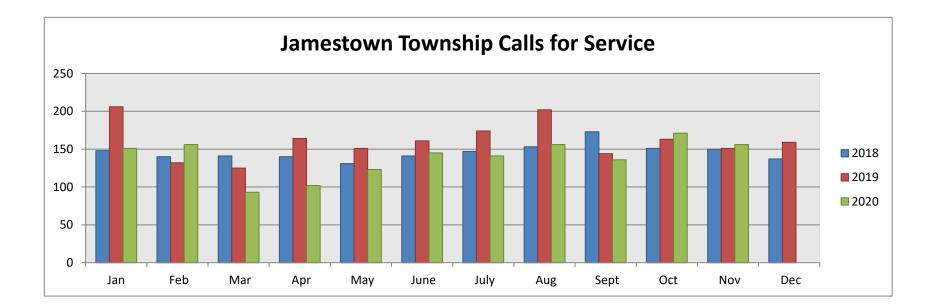


Monthly Report - November, 2020

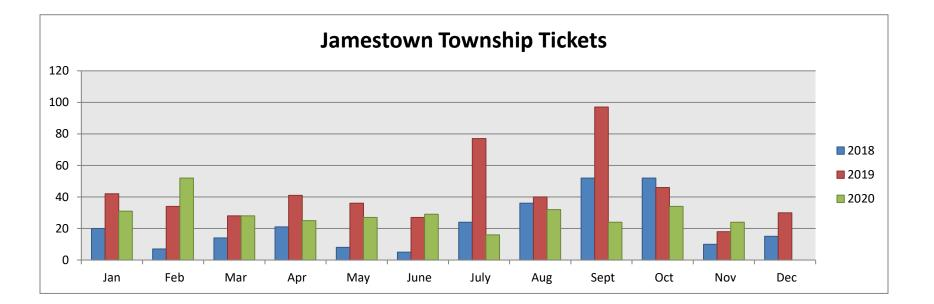
Total Number of Calls

	January	February	March	April	May	June	July	August	September	October	November	December
2018	148	140	141	140	131	141	147	153	173	151	150	137
2019	206	132	125	164	151	161	174	202	144	163	151	159
2020	151	156	93	102	123	145	141	156	136	171	156	



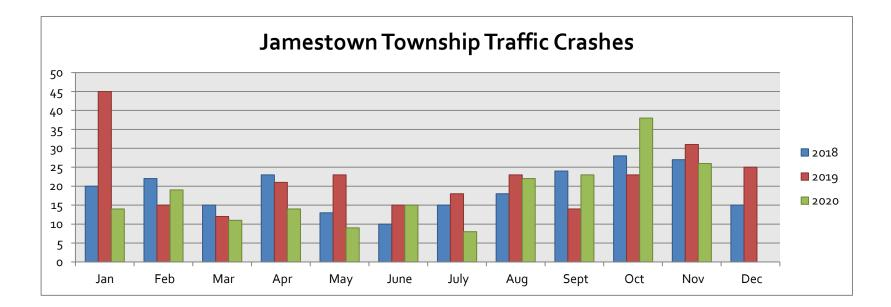
Total Tickets by Month

	January	February	March	April	May	June	July	August	September	October	November	December
2018	20	7	14	21	8	5	24	36	52	52	10	15
2019	42	34	28	41	36	27	77	40	97	46	18	30
2020	31	52	28	25	27	29	16	32	24	34	24	



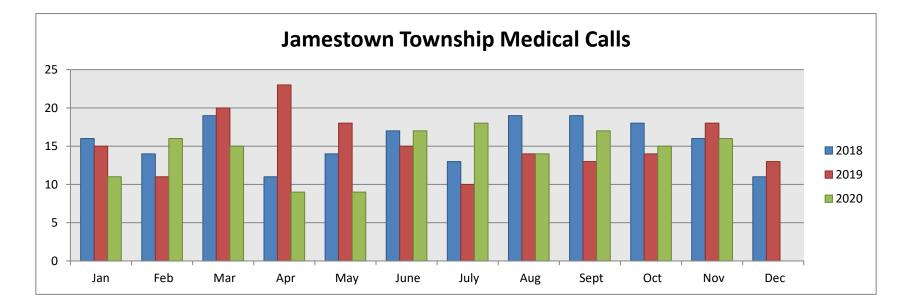
Traffic Crashes

Γ		January	February	March	April	May	June	July	August	September	October	November	December
	2018	20	22	15	23	13	10	15	18	24	28	27	15
	2019	45	15	12	21	23	15	18	23	14	23	31	25
	2020	14	19	11	14	9	15	8	22	23	38	26	



Medical Calls

	January	February	March	April	May	June	July	August	September	October	November	December
2018	16	14	19	11	14	17	13	19	19	18	16	11
2019	15	11	20	23	18	15	10	14	13	14	18	13
2020	11	16	15	9	9	17	18	14	17	15	16	



Jamestown Township Calls of Interest 2020

	January	February	March	April	May	June	July	August	September	October	November	December
Motor Assist	12	11	3	4	5	9	7	9	7	6	3	
Traffic	17	26	14	17	26	24	30	38	28	22	17	
Alarms	10	5	9	2	1	3	6	6	1	2	4	
Civil Complaint	7	4	0	4	5	5	4	3	3	5	3	
Animal	7	5	3	0	4	4	4	3	5	6	5	
AGP	2	5	1	3	1	3	0	4	0	1	4	
Assist Other	1	2	0	0	2	1	3	1	0	0	1	
Suspicious	5	4	8	3	8	7	10	6	7	11	14	
Disorderly	1	1	2	2	0	1	1	1	4	4	3	
Domestic	6	8	6	7	7	5	3	8	3	7	8	
Suicide/Mental	2	2	8	1	4	2	3	2	2	4	2	
B&E's	1	0	0	0	3	0	2	0	0	2	2	
Larcenies	5	0	2	3	2	1	1	5	3	8	1	
Check Well Being	3	7	1	3	3	6	4	3	4	9	3	